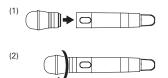


ATW-C4100

Installing/removing the product

User Manual

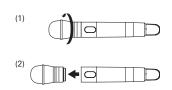
How to install



How to remove

Specifications

Polar pattern



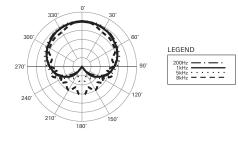
audio-technica

Thank you for purchasing this product. Before using the product, read through the user manual to ensure that you will use the product correctly. Please keep this manual for future reference.

Safety precautions

Although this product was designed to be used safely, failing to use it correctly may result in an accident. To ensure safety, observe all warnings and cautions while using the product.

- humid or dusty place.



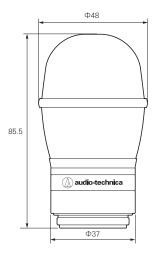
SCALE IS 5 DECIBELS PER DIVISION

Element Dynamic Polar pattern Cardioid

For product improvement, the product is subject to modification without notice.

Weight 143 g (5.0 oz)

Dimensions



(Unit: mm)

For USA Only Warranty (Please be sure to read the notes below.)

End-User LIMITED WARRANTY information for the USA is available at www.audiotechnica.com/usawarranties. You may also contact Audio-Technica U.S., Inc. to request a written copy of the Limited Warranty at 1-330-686-2600 or via mail at 1221 Commerce Drive, Stow, OH 44224.

Audio-Technica Corporation 2-46-1 Nishi-naruse, Machida, Tokyo 194-8666, Japan ©2018 Audio-Technica Corporation Global Support Contact: www.at-globalsupport.com Made in Japan

142419111-02-01 ver.1 2018.04.01

Interchangeable Microphone Capsule

Cautions for the product

- Do not subject the product to strong impact to avoid malfunction.
- Do not disassemble, modify or attempt to repair the product.
- Do not handle the product with wet hands to avoid electric shock or injury.
- Do not store the product under direct sunlight, near heating devices or in a hot,

Notes on use

- Do not directly touch or scratch the contact surface.
- •When installing/removing the product, be sure to turn the power of the transmitter. •When installing the product, do not forcibly install the product with strong force. The product may be damaged.